

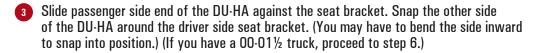
Installation Instructions

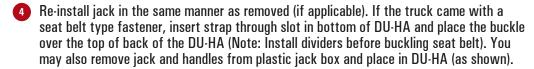
2000-2003 Ford F-150 Supercab **Underseat Storage**

Fits DU-HA Part Number 20007

Installation Instructions:

- Flip up the bottoms of the back seats.
- Remove jack from under the back seat (01½-03 trucks). Jack should be installed with an angle bracket, wing nut, and seat belt or with two wing nuts. (In 00-01½ trucks, the jack is installed under the front seat. If you have a 00-01½ truck, proceed to step 3.)



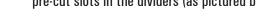




Install the dividers by sliding them into the slots in the ends and bottom of the DU-HA.

Install the foam organizer/gun racks with the plastic stiffeners by sliding them into the pre-cut slots in the dividers (as pictured below).

(E)



Safety Instructions:

Warning: Seat bottom must be latched down at all times while vehicle is moving. Make sure the DU-HA is secured in the vehicle according to installation instructions. Do not store explosives or hazardous materials in the DU-HA. Do not place loaded guns in the DU-HA.

For further instructions refer to truck owners manual or contact DU-HA, Inc.

Part	Description	Qty
Α	DU-HA Storage Unit	1
В	Divider	2
С	Foam Organizer / Gun Rack	2
D	Plastic Stiffener	2
E	Washer 10026/10027 – 3"	1









